

# Surface Mount Downlights

- Low Profile Surface Mount Design
- Selectable Color
- 24-Fixture Contractor Pack Option
- Optional Integral Motion Sensor

DATE:	LOCATION:
TYPE:	PROJECT:
CATALOG #:	



### **Specifications**

#### **Description**

The Surface Mount Downlight Series is a family of 4", 6" and 8" round downlights with selectable CCT and dedicated lumen output options. The removeable, concave lens is designed to perfectly integrate with the gently angled metal housing, blending easily into any ceiling. Keep the same fixture profile and save energy with an optional center mounted, integral PIR sensor. Save time, money, and package waste with a 24-fixture contractor pack.

#### **Performance**

- Selectable color temperatures
   2700K, 3000K, 3500K, 4000K, 5000K
- Up to 97 lumens per watt
- High CRI 90+
- L70 Lumen maintenance > 50,000 hours
- Triac dimmable
- 5 Year limited warranty

#### Certifications

- cULus
- Energy Star® certified
- Wet location
- RoHS compliant
- FCC Part 15 compliant
- Title 24 compliant
- Suitable for use in closets when installed in accordance with NFPA 70, NEC section 410.16 (A)(3) and 410.16 (C)(5)

#### **Applications**

- Residential
- Commercial office buildings
- Hallwavs
- K-12 Schools, Colleges and Universities

#### Construction

- Powder coated, stamped steel housing
- Frosted acrylic lens

#### **PIR Motion Sensor**

- The time-out for the PIR Motion Sensor is not adjustable and is pre-set at 30 seconds.
- Motion Sensor product is non-dimmable
- The motion sensor can detect motion up to 23ft diameter when mounted at 11.5"



DATE:	LOCATION:
TYPE:	PROJECT:
CATALOG #:	

# **Surface Mount Downlights Ordering Logic:**

Series -	Size/Shap	oe -	CRI/CCT	-	Driver	-	Options
SMD = Surface Mount Downlight	4 = 4" Rour 6 = 6" Rour 8 = 8" Rour	ıd	930¹ = 90 CRI, 3000K¹ CS³ = 90 CRI, Color Selectable 2700K-3000K-3500K-4000K-5000K		120V = 120V, 50/60 Hz, Triac Dimmable		PIR <sup>2</sup> = Integral PIR Sensor 24PK = 24 Pack Master Carton

<sup>1)</sup> Only available with 24PK master pack option.

# **Ordering Information**

Product SKU	Product Code	Product Description	Replaces	Energy Star ID		
83890	SMD-4-CS-120V	Surface Mount Downlight 4in 10W 850 Lumens 2700-5000K Color Selectable 120V Triac Dim	82993	3722057		
83891	SMD-6-CS-120V	Surface Mount Downlight 6in 15W 1230 Lumens 2700-5000K Color Selectable 120V Triac Dim	82994	3722058		
83892	SMD-8-CS-120V	Surface Mount Downlight 8in 18W 1500 Lumens 2700-5000K Color Selectable 120V Triac Dim	82995	3798788		
83893	SMD-4-CS-120V-PIR	Surface Mount Downlight 4in 10W 820 Lumens 3000-4000-5000K Color Selectable 120V Triac Dim PIR Motion Sensor		3722059		
83894	SMD-6-CS-120V-PIR	Surface Mount Downlight 6in 15W 1250 Lumens 3000-4000-5000K Color Selectable 120V Triac Dim PIR Motion Sensor	82996	3722060		
83895	SMD-6-930-120V-24PK	Surface Mount Downlight 6in 15W 1230 Lumens 3000K 120V Triac Dim 24 Pack		3722062		
83896	SMD-6-CS-120V-24PK	Surface Mount Downlight 6in 15W 1230 Lumens 2700-5000K Color Selectable 120V Triac Dim 24 Pack		3722058		
		Accessories				
83910	SMD-4-TRM-BK	Surface Mount Downlight 4in Round Trim Black				
83911	SMD-4-TRM-BN	Surface Mount Downlight 4in Round Trim Brushed Nickel				
83912	SMD-4-TRM-BC	Surface Mount Downlight 4in Round Trim Brushed Copper				
83913	SMD-4-TRM-DB	Surface Mount Downlight 4in Round Trim Dark Bronze				
83914	SMD-6-TRM-BK	Surface Mount Downlight 6in Round Trim Black				
83915	SMD-6-TRM-BN	Surface Mount Downlight 6in Round Trim Brushed Nickel				
83916	SMD-6-TRM-BC	Surface Mount Downlight 6in Round Trim Brushed Copper				
83917	SMD-6-TRM-DB	Surface Mount Downlight 6in Round Trim Dark Bronze				
83918	SMD-8-TRM-BK	Surface Mount Downlight 8in Round Trim Black				
83919	SMD-8-TRM-BN	Surface Mount Downlight 8in Round Trim Brushed Nickel				
83920	SMD-8-TRM-BC	Surface Mount Downlight 8in Round Trim Brushed Copper				
83921	SMD-8-TRM-DB	Surface Mount Downlight 8in Round Trim Dark Bronze				
83922	SMD-4-E26-KIT	Surface Mount Downlight 4in E26 Adapter Mounting Kit				
83923	SMD-6-8-E26-KIT	Surface Mount Downlight 6in and 8in E26 Adapter Mounting Kit				

<sup>2)</sup> PIR option available with 4" & 6" fixtures only.

3) PIR fixtures available with 3 CCT select only, (3000K, 4000K, 5000K)



DATE:	LOCATION:
TYPE:	PROJECT:
CATALOG #:	

# **Surface Mount Downlights**

### **Performance Table**

		270	OK	3000K		3500K		400	4000K		5000K	
Product Code	Selectable Wattage	Lumen (lm)	Efficacy (lm/W)									
SMD-4-CS-120V	10	873	88	920	94	936	97	937	96	914	93	
SMD-6-CS-120V	15	1240	84	1331	92	1370	96	1365	95	1309	90	
SMD-8-CS-120V	18	1537	87	1589	90	1630	93	1646	94	1617	91	
SMD-4-CS-120V-PIR	10			828	86			927	93	873	90	
SMD-6-CS-120V-PIR	15			1311	90			1376	93	1323	91	
SMD-6-930-120V	15			1267	85							

# **Specifications Table**

	SMD-4-CS-120V	SMD-6-CS-120V	SMD-8-CS-120V	SMD-4-CS-120V-PIR	SMD-6-CS-120V-PIR		
Nominal Wattage	10W	15W	18W	10W	15W		
Delivered Lumens	850	1230	1500	820	1250		
Efficacy (lm/W)	85 LPW	82 LPW	83 LPW	82 LPW	82 LPW		
сст	Selectable 2700K, 3000K, 3500K, 4000K or 5000K	Selectable 2700K, 3000K, 3500K, 4000K or 5000K	Selectable 2700K, 3000K, 3500K, 4000K or 5000K	Selectable 3000K, 4000K or 5000K	Selectable 3000K, 4000K or 5000K		
CRI			>90				
L70 Lifetime (hrs)			>50,000				
Voltage			120V, 50/60 Hz				
Power Factor		>0.9					
Dimming	Yes (Triac)						
Housing Material		Powder Coated Stamped Steel					
Lens		Frosted Acrylic					
Operating Temp. Min			-20C				
Operating Temp. Max		40C					
Listings	ι	JL Listed - Energy Star® Dow	nlight V 1.0 - FCC - RoHS - We	et Location - Title 24			
Environment		Wet Location					
Warranty (Years)			5 Years				
Weight (lbs)	0.44 0.64 1.12 0.41 0.56			0.56			

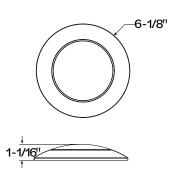


DATE:	LOCATION:
TYPE:	PROJECT:
CATALOG #:	

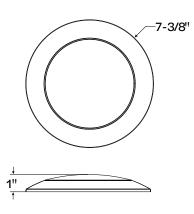
## **Surface Mount Downlights**

#### **Dimensions**

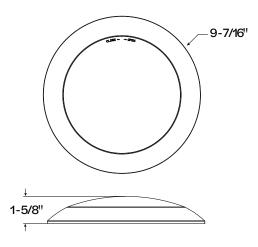
4" Surface Mount Downlight SMD-4-CS-120V



6" Surface Mount Downlight SMD-6-CS-120V

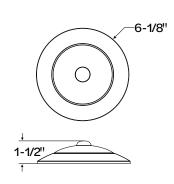


8" Surface Mount Downlight SMD-8-CS-120V



4" Surface Mount Downlight with PIR SMD-4-CS-120V-PIR

6" Surface Mount Downlight with PIR SMD-6-CS-120V-PIR



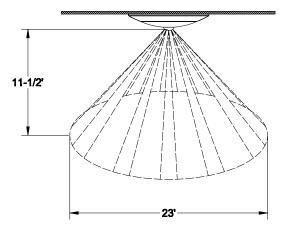
7-3/8"



# **Surface Mount Downlights Driver Compatibility List**

Dimmer Compatibility List					
Dimmer Brand	Series	Dimmer Model			
LUTRON	Maestro C-L	MACL-153M			
LUTRON	Skylark C-L	SCL-153P			
LUTRON	Diva C-L	DVCL-153P			
LEGRAND	Radiant	RHCL453PTC			
LEGRAND	Harmony	DCL453PTCCCV6			
LEGRAND	Harmony	HCL453PTCCCV6			
LUTRON	Skylark	CTCL-153PDH-WH			
LUTRON	Toggler	TGCL-153PH-WH			
LEVITON	Illumena Tech	R50-IPL06-10M			
LUTRON	Diva C-L	DVWCL-153PH-WH			

## **PIR Sensor Detection Range**



Angle - 120°

Sensor timeout: 30s

Note: Sensor settings cannot be adjusted.

CEILING

LOCATION:
PROJECT:
,

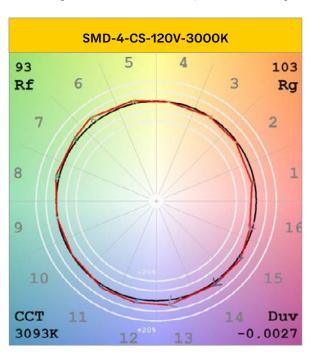


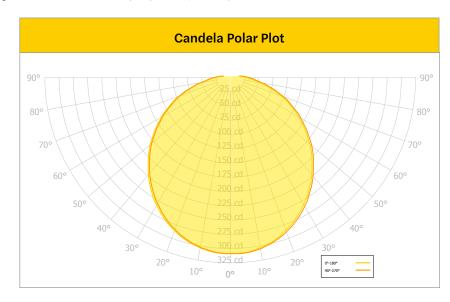
# DATE: LOCATION: TYPE: PROJECT: CATALOG #:

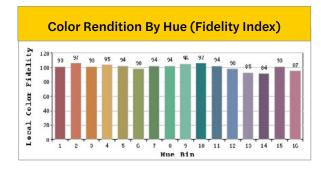
## **Surface Mount Downlights**

### Photometrics\*

#### SMD-4-CS-120V-3000K







Color Metrics			
RF	93		
RG	103		

Zonal Lumen Summary		
Zone	Lumens	%Lamp
0° - 10°	30.94	3.36%
10° - 20°	83.01	9.02%
20° - 30°	124.95	13.58%
30° - 40°	149.57	16.26%
40° - 50°	154.56	16.80%
50° - 60°	140.44	15.27%
60° - 70°	110.19	11.98%
70° - 80°	70.01	7.61%
80° - 90°	31.36	3.41%
0° - 90°	895.03	97.29%

Spacing Criterion		
0-270°	1.23	
90°-180°	1.24	

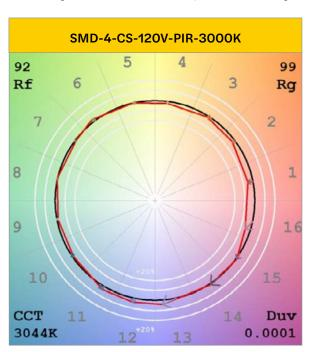


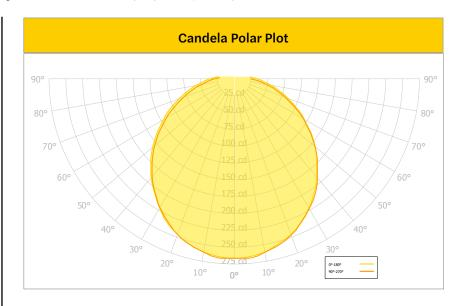
# DATE: LOCATION: TYPE: PROJECT: CATALOG #:

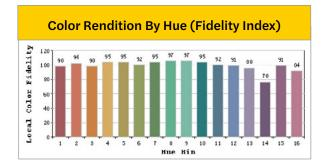
## **Surface Mount Downlights**

### Photometrics\*

#### SMD-4-CS-120V-PIR-3000K







Color Metrics		
RF	92	
RG	99	

Zonai Lumen Summary		
Zone	Lumens	%Lamp
0° - 10°	30.94	3.36%
10° - 20°	83.01	9.02%
20° - 30°	124.95	13.58%
30° - 40°	149.57	16.26%
40° - 50°	154.56	16.80%
50° - 60°	140.44	15.27%
60° - 70°	110.19	11.98%
70° - 80°	70.01	7.61%
80° - 90°	31.36	3.41%
0° - 90°	895.03	97.29%
90° - 180°	37.6	4.6%
0° - 180°	822.1	100%

Spacing Criterion		
0-270°	1.23	
90°-180°	1.24	

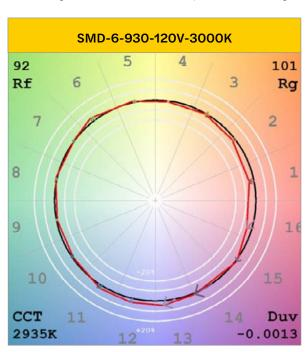


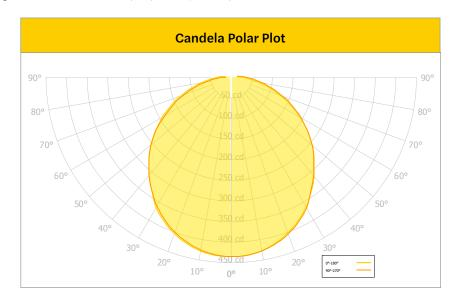
# DATE: LOCATION: TYPE: PROJECT: CATALOG #:

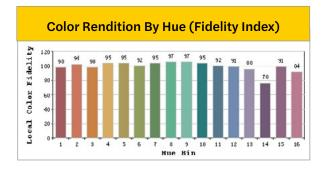
## **Surface Mount Downlights**

### Photometrics\*

#### SMD-6-930-120V-3000K







Color Metrics		
RF	92	
RG	101	

Zonal Lumen Summary		
Zone	Lumens	%Lamp
0° - 10°	26.65	3.24%
10° - 20°	71.42	8.69%
20° - 30°	107.41	13.06%
30° - 40°	128.35	15.61%
40° - 50°	132.37	16.10%
50° - 60°	119.78	14.57%
60° - 70°	94.82	11.53%
70° - 80°	65.47	7.96%
80° - 90°	38.00	4.62%
0° - 90°	784.29	95.38%

Spacing Criterion		
0-270°	1.23	
90°-180°	1.24	

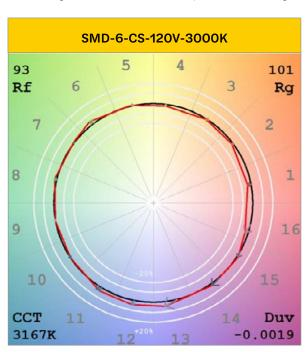


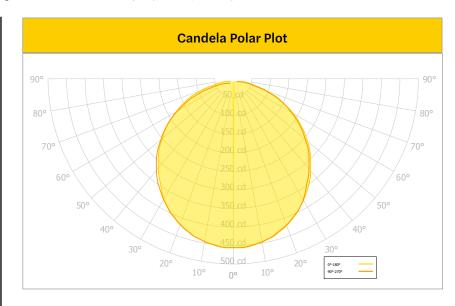
# DATE: LOCATION: TYPE: PROJECT: CATALOG #:

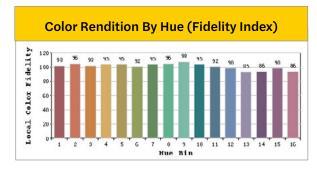
## **Surface Mount Downlights**

### Photometrics\*

#### SMD-6-CS-120V-3000K







Color Metrics		
RF	93	
RG	101	

Zonal Lumen Summary		
Zone	Lumens	%Lamp
0° - 10°	43.57	3.44%
10° - 20°	116.90	9.22%
20° - 30°	176.00	13.88%
30° - 40°	209.30	16.51%
40° - 50°	215.69	17.02%
50° - 60°	195.17	15.40%
60° - 70°	150.19	11.85%
70° - 80°	91.11	7.19%
80° - 90°	34.23	2.70%
0° - 90°	1232.16	97.20%
90° - 180°	36.89	2.77%
0° - 180°	1331.38	100%

Spacing Criterion		
0-270°	1.24	
90°-180°	1.23	

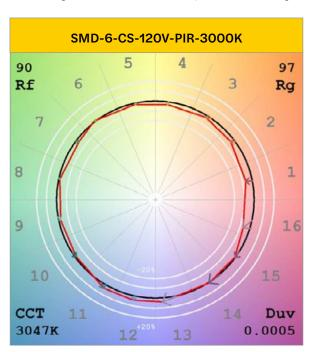


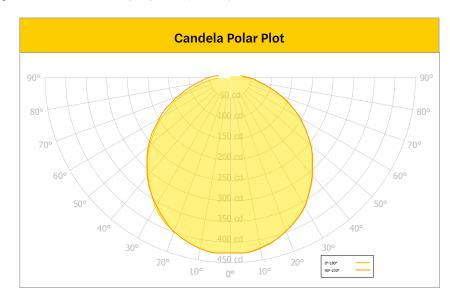
# DATE: LOCATION: TYPE: PROJECT: CATALOG #:

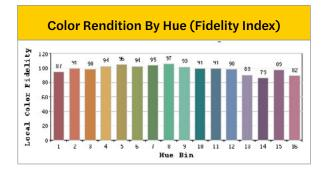
## **Surface Mount Downlights**

### Photometrics\*

#### SMD-6-CS-120V-PIR-3000K







Color Metrics		
RF	90	
RG	97	

Zonal Lumen Summary		
Zone	Lumens	%Lamp
0° - 10°	51.93	3.31%
10° - 20°	139.86	8.91%
20° - 30°	212.11	13.52%
30° - 40°	256.45	16.35%
40° - 50°	266.28	16.97%
50° - 60°	242.90	15.48%
60° - 70°	189.58	12.08%
70° - 80°	117.22	7.47%
80° - 90°	50.71	3.23%
0° - 90°	1527.05	97.33%
90° - 180°	53.05	4.05%
0° - 180°	1308.94	100%

Spacing Criterion		
0-270°	1.25	
90°-180°	1.24	

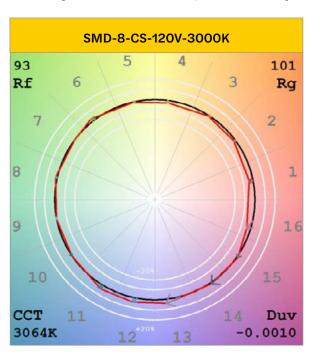


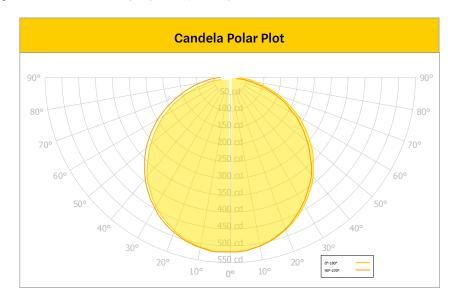
# DATE: LOCATION: TYPE: PROJECT: CATALOG #:

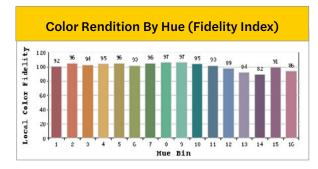
## **Surface Mount Downlights**

### Photometrics\*

#### SMD-8-CS-120V-3000K







Color Metrics		
RF	93	
RG	101	

Zonal Lumen Summary		
Zone	Lumens	%Lamp
0° - 10°	51.93	3.31%
10° - 20°	139.86	8.91%
20° - 30°	212.11	13.52%
30° - 40°	256.45	16.35%
40° - 50°	266.28	16.97%
50° - 60°	242.90	15.48%
60° - 70°	189.58	12.08%
70° - 80°	117.22	7.47%
80° - 90°	50.71	3.23%
0° - 90°	1527.05	97.33%
90° - 180°	41.92	2.67%
0° - 180°	1568.97	100%

Spacing Criterion		
0-270°	1.25	
90°-180°	1.24	



DATE: LOCATION:

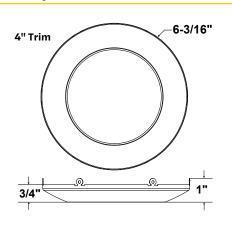
TYPE: PROJECT:

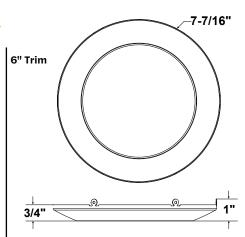
CATALOG #:

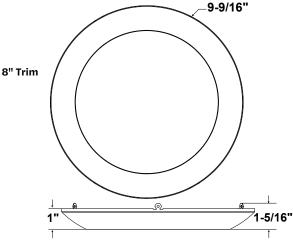
**LED Luminaires** 

# **Surface Mount Downlights**

**Options & Accessories** 







Black



83910 - SMD-4-TRM-BK

Brushed Nickel



83911 - SMD-4-TRM-BN

**Brushed Copper** 



83912 - SMD-4-TRM-BC

Dark Bronze



83913 - SMD-4-TRM-DB



83914 - SMD-6-TRM-BK
Brushed Nickel



**Brushed Copper** 

Dark Bronze

83916 - SMD-6-TRM-BC

83917 - SMD-6-TRM-DB

Black





83921 - SMD-8-TRM-DB