

LEDVANCE LUMINAIRES DUAL SELECTABLE FLOOD LIGHT

LEDVANCE LUMINAIRE SPECIFICATION DATA

| Catalog # | Comments |
|-------------|----------|
| Project | |
| Туре | |
| Prepared by | |

PERFORMANCE CLASS™













APPLICATION

Perfect for illuminating buildings, facades, signs, gardens and other outdoor areas. The LEDVANCE Performance Class Dual Selectable Floodlight offers three lumen packages, three color temperatures, two mounting options included in the box and an integrated photocell. All included in the new exclusive LEDVANCE design.

BENEFITS & FEATURES

- Up to 150 LPW
- Selectable color temperature: 3000K, 4000K, 5000K
- CRI>80
- Selectable wattage and lumens:
 - 15/25/30W | 2,250/3,700/4,500 lm
 - 35/45/60W | 5,250/6,750/9,000 lm
 - 80/100/140W | 12,000/15,000/21,000 lm
 - 200/250/300W | 30,000/37,500/45,000 lm
 - 350/400/470W | 52,500/60,000/70,500 lm
- DLC 5.1 Premium Listing assures high energy efficiency and qualifies this product for utility rebates
- NEMA Type 7H × 7V wide flood distribution
- Integrated photocell (30-140W) and NEMA 3-pin receptacle + shorting cap (300-470W)

ELECTRICAL

- 120-347 Vac (277-480V optional for 300W and 470W versions)
- Power Factor > 0.9
- THD < 20%
- Dimmable 0-10V
- 6kV Surge

RATED LIFE

100,000 hours (L₇₀) @ 25°C

OPERATING TEMPERATURE

- -40°F to +122°F (-40°C to +50°C)

CERTIFICATIONS& LISTINGS

- cULus listed to UL1598 standards
- RoHs
- FCC
- IP65, wet location
- DLC 5.1 Premium

WARRANTY

- 5 year
- NLB Trusted Warranty Program

INSTALLATION

- Trunnion and ½" IPS included for 30 and 60W
- Trunnion and slip fitter included for 140W, 300W, and 470W
- Yoke mounting sold separately



ORDERING GUIDE

| FLOODLT | 2A | SXXX | XXX | D | 8 | SC2 | BZ | Р |
|-----------------------|--------------------|---|----------------------------------|----------------------|--------------|-----------------------|------------------|---------------|
| PRODUCT NAME | GENERATION | WATTAGE | VOLTAGE | DIMMING | CRI | COLOR TEMPERATURE | COLOR/ FINISH | OPTIONS |
| FLOODLT = Flood Light | 2A = Generation 2A | \$030 = 15/25/30W \$060 = 35/45/60W \$140 = 80/100/140W \$300 = 200/250/300W \$470 = 350/400/470W | UNH = 120-347V HUV = 277-480V | D = 0-10V Dimming | 80 = >80 CRI | SC2 = 3000/4000/5000K | BZ = Bronze | P = Photocell |

ORDERING INFORMATION

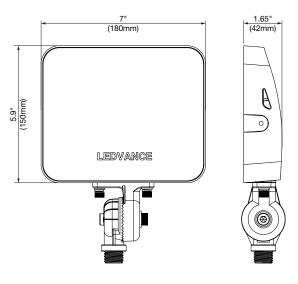
| ITEM# | ORDERING ABBREVIATION | WATTAGE (W) | INPUT VOLTAGE (V) | DIM. (V) | CRI | COLOR TEMP (CCT) | DISTR. | TOTAL LUMENS @ 4000K (LM) | DLC | LPW | PHOTOCELL |
|-------|--------------------------|----------------|-------------------------|-------------|-----|---------------------|-----------------------|------------------------------|-------------|-----------|--------------------------------|
| 63860 | FLOODLT2AS030UNHD8SC2BZP | 15/25/30 | 120-347 | 0-10 | >80 | 3000/4000 /5000 | 7H × 7V Wide Flood | 2250/3700 /4500 | 5.1 Prem | Up to 150 | Integrated Photocell |
| 63861 | FLOODLT2AS060UNHD8SC2BZP | 35/45/60 | 120-347 | 0-10 | >80 | 3000/4000 /5000 | 7H × 7V Wide Flood | 5250/6750 /9000 | 5.1 Prem | Up to 150 | Integrated Photocell |
| 63862 | FLOODLT2AS140UNHD8SC2BZP | 80/100/140 | 120-347 | 0-10 | >80 | 3000/4000 /5000 | 7H × 7V Wide Flood | 12000/15000 /21000 | 5.1 Prem | Up to 150 | Integrated Photocell |
| 63863 | FLOODLT2AS300UNHD8SC2BZP | 200/250/300 | 120-347 | 0-10 | >80 | 3000/4000 /5000 | 7H × 7V Wide Flood | 30000/37500 /45000 | 5.1 Prem | Up to 150 | 3-Pin Receptacle for Photocell |
| 63865 | FLOODLT2AS300HUVD8SC2BZP | 200/250/300 | 277-480 | 0-10 | >80 | 3000/4000 /5000 | 7H × 7V Wide Flood | 30000/37500 /45000 | 5.1 Prem | Up to 150 | 3-Pin Receptacle for Photocell |
| 63864 | FLOODLT2AS470UNHD8SC2BZP | 350/400/470 | 120-347 | 0-10 | >80 | 3000/4000 /5000 | 7H × 7V Wide Flood | 52500/60000 /70500 | 5.1 Prem | Up to 150 | 3-Pin Receptacle for Photocell |
| 63866 | FLOODLT2AS470HUVD8SC2BZP | 350/400/470 | 277-480 | 0-10 | >80 | 3000/4000 /5000 | 7H × 7V Wide Flood | 52500/60000 /70500 | 5.1 Prem | Up to 150 | 3-Pin Receptacle for Photocell |

PHYSICAL INFORMATION

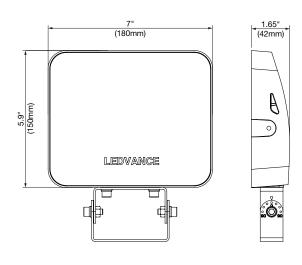
| LUMINAIRE DESCRIPTION | LENGTH IN (MM) | WIDTH IN (MM) | HEIGHT IN (MM) | WEIGHT LB (KG) | CORD LENGTH IN (MM) |
|--------------------------|-------------------|------------------|-------------------|-------------------|------------------------|
| 30W | 7 (180) | 1.65 (42) | 5.9 (150) | 2.43 (1.1) | 24 (610) |
| 60W | 8.3 (210) | 1.62 (41.2) | 7.1 (180) | 2.9 (1.32) | 24 (610) |
| 140W | 10.95 (278) | 2.28 (58) | 8.82 (224) | 7.1 (3.2) | 40 (1016) |
| 300W | 16.54 (420) | 2.91 (74) | 14.17 (360) | 16.1 (7.3) | 40 (1016) |
| 470W | 22.1 (560) | 2.95 (75) | 17.72 (450) | 25.8 (11.7) | 40 (1016) |

PHYSICAL INFORMATION (continued)

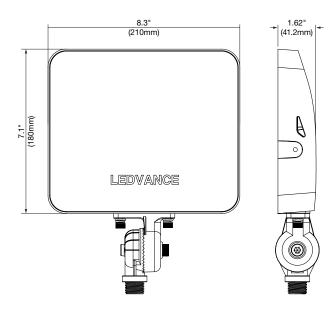
FLOOD LIGHT WITH KUNCKLE-30W



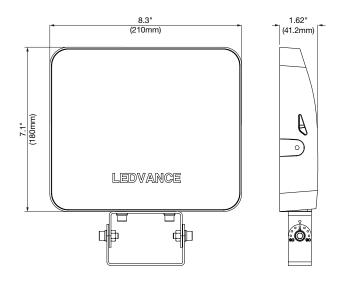
30W-TRUNNION



FLOOD LIGHT WITH KUNCKLE-60W

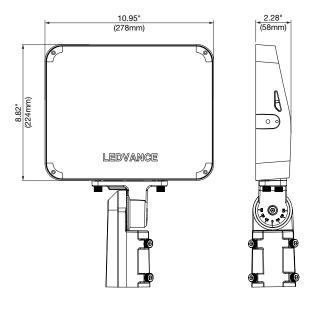


60W-TRUNNION

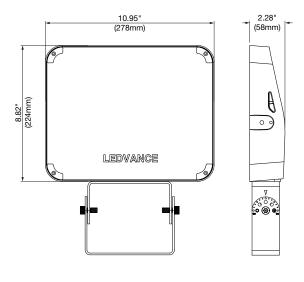


PHYSICAL INFORMATION (continued)

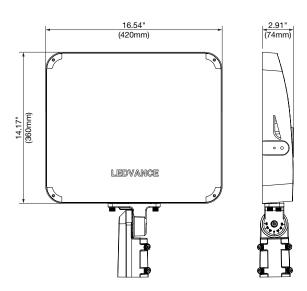
FLOOD LIGHT WITH SLIP FITTER-140W



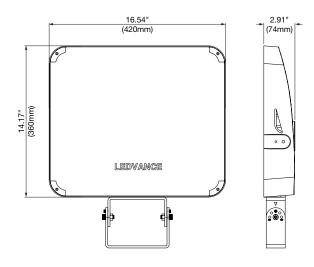
140W-TRUNNION



FLOOD LIGHT WITH SLIP FITTER-300W



300W-TRUNNION

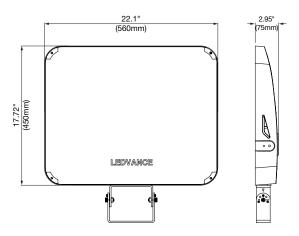


PHYSICAL INFORMATION (continued)

FLOOD LIGHT WITH SLIP FITTER-470W

22.1° (560mm) (75mm) (2.95° (775mm) (2.95° (775mm) (2.95° (775mm) (2.95° (775mm) (2.95° (775mm) (2.95° (2.9

470W-TRUNNION



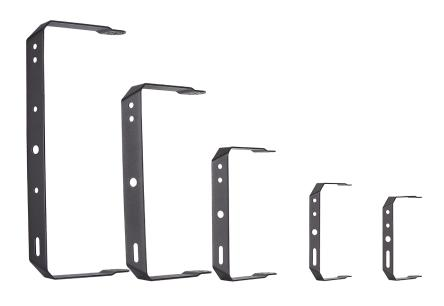
ACCESSORIES

| TILO | |
|---------------------------|--|
| ORDERING ABBREVIATION | ITEM DESCRIPTION |
| Photocells | |
| AREAFLDXANEMAPHOTOCELLUNV | Area/Flood NEMA Photocell 120-277V |
| AREAFLDXANEMAPHOTOCELLHUV | Area/Flood NEMA Photocell 347-480V |
| Yoke Mounts | |
| FLOODLT2AYOKE30WBZ | Yoke Mount, 30W, Bronze |
| FLOODLT2AYOKE60WBZ | Yoke Mount, 60W, Bronze |
| FLOODLT2AYOKE140WBZ | Yoke Mount, 140W, Bronze |
| FLOODLT2AYOKE300WBZ | Yoke Mount, 300W, Bronze |
| FLOODLT2AYOKE470WBZ | Yoke Mount, 470W, Bronze |
| Wall Mounting Brackets | |
| BRACKET1AWALLHORIZTENONBZ | Horizontal Wall Mounting Bracket, Bronze |
| BRACKET1AWALL90DEGTENONBZ | 90° Wall Mounting Bracket, Bronze |
| | ORDERING ABBREVIATION Photocells AREAFLDXANEMAPHOTOCELLUNV AREAFLDXANEMAPHOTOCELLHUV Yoke Mounts FLOODLT2AYOKE30WBZ FLOODLT2AYOKE60WBZ FLOODLT2AYOKE140WBZ FLOODLT2AYOKE300WBZ FLOODLT2AYOKE470WBZ Wall Mounting Brackets BRACKET1AWALLHORIZTENONBZ |

MOUNTING BRACKETS

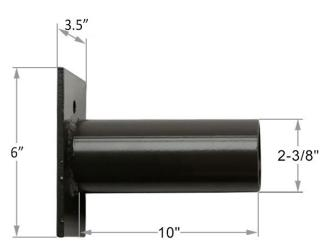
- ½" IPS and Trunnion included with 30W and 60W
- Slip Fitter and Trunnion included with 140W, 300W, 470W
- Yoke Mount sold separately for all wattages

YOKE MOUNT



WALL BRACKET

61174



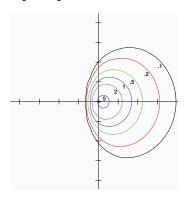
61175



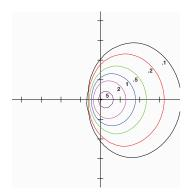
PHOTOMETRIC INFORMATION

HORIZONTAL ISO FOOT-CANDLE PLOT

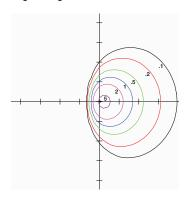
30W mounted at 15' with 45 degree angle



60W mounted at 20' with 45 degree angle



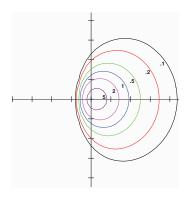
140W mounted at 30' with 45 degree angle



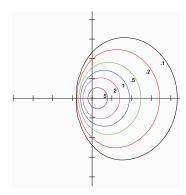
| 30W | MOUNTING HEIGHT (FT) |
|------|----------------------|
| 3000 | MULTIPLIER |
| 60W | MOUNTING HEIGHT (FT) |
| OUW | MULTIPLIER |
| 140W | MOUNTING HEIGHT (FT) |
| 140W | MILITIPLIER |

| 10 | 12 | 15 | 18 | 20 | 22 |
|------|------|------|------|------|------|
| 2.25 | 1.56 | 1 | 0.69 | 0.56 | 0.46 |
| 12 | 15 | 18 | 20 | 22 | 25 |
| 2.78 | 1.78 | 1.23 | 1 | 0.83 | 0.64 |
| 20 | 22 | 25 | 30 | 35 | 40 |
| 2.25 | 1.86 | 1.44 | 1 | 0.73 | 0.56 |

300W mounted at 40' with 45 degree angle



470W mounted at 50' with 45 degree angle



| 300W | MOUNTING HEIGHT (FT) |
|------|----------------------|
| 300W | MULTIPLIER |
| 470W | MOUNTING HEIGHT (FT) |
| 47UW | MULTIPLIER |

| 25 | 30 | 35 | 40 | 45 | 50 |
|------|------|------|----|------|------|
| 2.56 | 1.78 | 1.31 | 1 | 0.79 | 0.64 |
| 35 | 40 | 45 | 50 | 55 | 60 |
| 2.04 | 1.56 | 1.23 | 1 | 0.83 | 0.69 |





LEDVANCE LLC 181 Ballardvale Street, Suite 203 Wilmington, MA 01887 USA Phone 1-800-LIGHTBULB (1-800-544-4828) www.ledvanceUS.com

LEDVANCE is a registered trademark.

All other trademarks are those of their respective owners.

Specifications subject to change without notice.



SCAN TO FOLLOW US ON SOCIAL MEDIA

© 2024 LEDVANCE LLC